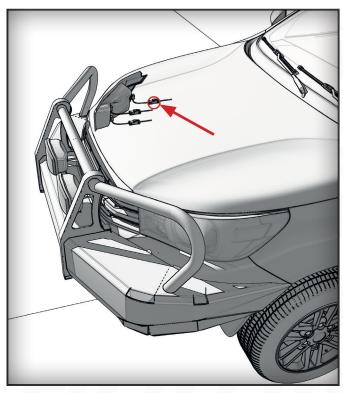
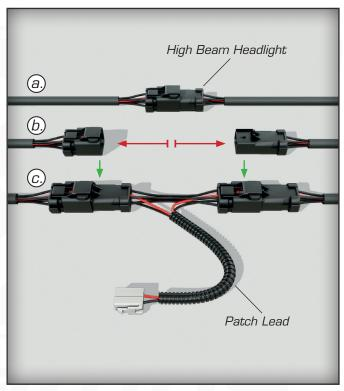
## Driving Lamp Patch Lead Installation






**1.** Locate High Beam Headlight plug in engine bay.

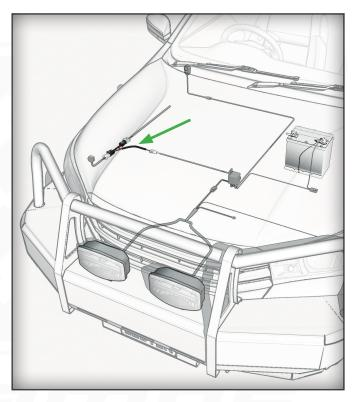
(Plug location & connector will vary depending on vehicle model)



**2.** Disconnect High Beam Headlight plug & patch in supplied loom inline.



**3.** Complete connection by joining the Wiring Harness plug to Patch Lead plug.



**4.** Ensure all circuits are complete & plugs secure before testing.



## Driving Lamp/Light Bar Patch System - Modern Vehicles with LED Headlights





## **Compatible Driving Lamps and Loom**

Note: DLPATCH only gets the high beam signal. Park function requires separate wiring.



**7" TIR Series** - Size 189mm x 189mm x 65mm

| Part No | Voltage | Function                    | Cable           |
|---------|---------|-----------------------------|-----------------|
| TIR7    | 12/24   | DRIVING LAMP/FRONT POSITION | 200mm with Plug |

9"TIR Series - Size 244mm x 241mm x 73mm

| Part No | Voltage | Function                    | Cable           |
|---------|---------|-----------------------------|-----------------|
| TIR9    | 12/24   | DRIVING LAMP/FRONT POSITION | 200mm WITH PLUG |



Twin Blister



**9"DL245** - SIZE 245MM X 178MM X 109MM

| Part No | Voltage | Function                    | Cable           |
|---------|---------|-----------------------------|-----------------|
| DL245   | 12/24   | DRIVING LAMP/FRONT POSITION | 200mm WITH PLUG |

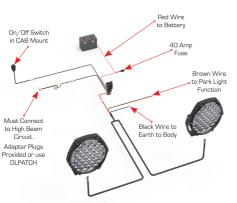
9"DL226 - Size 226mm x 263mm x 114mm

| Part No | Voltage | Function                    | Cable           |
|---------|---------|-----------------------------|-----------------|
| DL226   | 12/24   | DRIVING LAMP/FRONT POSITION | 200mm WITH PLUG |



Twin Blister





## **Driving Light Harness Kit**

- Includes H4 and HB3/4 Adapter

- Suitable for + or - Switched Vehicles

SIZE 4M TOTAL LENGTH

| Part No | Voltage  | Function                                    |
|---------|----------|---|
| TIRWH1  | : 12/2/1 | Wiring Harness Kit<br>4 Metres Total Length |

| Part No    | Function                        |
|------------|---------------------------------|
| DLPATCH-H4 | Drive Light Patch<br>H4 Adapter |

| Part No      | Function                             |
|--------------|--------------------------------------|
| DLPATCH-HB34 | Drive Light Patch<br>HB3/HB4 Adapter |